Preliminary communication

An approach to the stereoselective synthesis of α -hydroxycarboxylic acids

Stephen G. Davies* and Martin Wills

Dyson Perrins Laboratory, South Parks Road, Oxford OX1 3QY (Great Britain) (Received April 13th, 1987)

Abstract

The complex $[(\eta^5-C_5H_5)Fe(CO)(PPh_3)COCH_2OCH_2Ph]$ undergoes, via the corresponding enolate, highly stereoselective alkylation, deuteration and aldol reactions, can be hydrogenated to the corresponding hydroxyacetyl complex, and gives the ester PhCH_2OOCCH_2OCH_2Ph on oxidative decomplexation in the presence of benzyl alcohol.

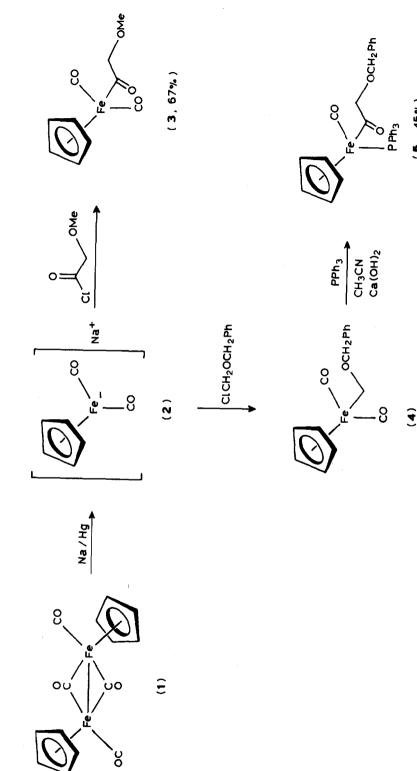
Carbonyl compounds containing an α -hydroxyl or α -alkoxyl function represent an important class of natural products and synthetic intermediates. However, to date there are few asymmetric synthetic routes available for these compounds in high yield and optical purity [1]. We outline here the potential of the chiral auxiliary $[(\eta^5-C_5H_5)Fe(CO)(PPh_3)]$ for the stereoselective synthesis of α -hydroxycarboxylic acid derivatives.

Reduction of the iron dimer complex 1 gave the nucleophilic iron anion 2. Treatment of 2 with methoxyacetyl chloride afforded the α -methoxyacyl complex 3 whereas addition of chloromethyl benzyl ether to 2 gave complex 4. Treatment of complex 4 with triphenylphosphine in refluxing acetonitrile in the presence of calcium hydroxide gave the chiral α -benzyloxyacyl complex 5 *. The use of calcium hydroxide to promote the formation of 5 can be rationalised in terms of chelation of the calcium ions to both the alkoxy and acyl oxygens in the product 5, driving the iron alkyl-acyl equilibrium.

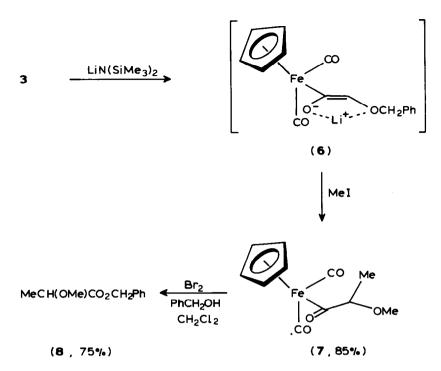
The complex 3 undergoes smooth deprotonation with lithium hexamethyldisilazide [2] to give the corresponding enolate 6. Methylation of enolate 6 gave complex 7, which on oxidative decomplexation in the presence of benzyl alcohol afforded the α -methoxy ester 8.

Deprotonation of 5 with n-butyllithium in THF at -78° C gave the incarnidine enolate 9, whose geometry was assigned as E on the assumption that the conforma-

^{*} All complexes are racemic, but for clarity only those with the R configuration at iron are shown.

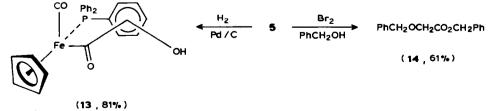


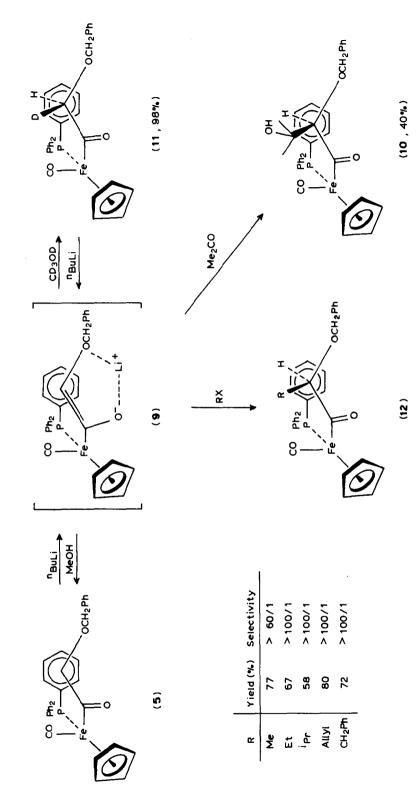
(5,45%)



tion of 5 would be fixed by coordination of the two oxygen atoms to the lithium cation prior to deprotonation. Consistent with this, quenching enolate 9 with acetone gave complex 10 as a single diastereoisomer (>100/1) whose structure was established by X-ray diffraction [3]. The stereoselective formation of 10 can be understood in terms of addition to the unhindered face of the *E*-enolate 9 in the *anti* O⁻ to CO conformation [4]. Deuteration of enolate 9 also occurred stereoselectively (>20/1) to give 11. Subsequent regeneration of enolate 9 from 11, reformed, on addition of methanol, complex 5 essentially deuterium free. Removal of deuterium from 11 demonstrates that the initial deprotonation of 5 is also stereoselective as predicted above. Alkylation of enolate 9 at -78° C with a series of alkyl halides (MeI, EtI, i-PrI, allyl bromide, benzyl bromide) afforded products 12 stereoselectively. As with the alkylation of other enolates, only for the small electrophile methyl iodide was the minor diastereoisomer detectable by 300 MHz ¹H NMR spectroscopy [4].

Hydroxyacetyl complexes are believed to be important intermediates in the reductive polymerisation of carbon monoxide [5], but to date few reports of the synthesis of hydroxyacetyl complexes have appeared [6]. Debenzylation of complex 5 was achieved by hydrogenation, to give the hydroxyacetyl complex 13. Finally, oxidative decomplexation of 5 in the presence of benzyl alcohol gave ester 14.





C32

Acknowledgement. We thank Glaxo Group Research (Ware) for generous financial support (to M.W.)

References

- J.W. Apsimon and R.P. Sequin, Tetrahedron, 35 (1979) 2797; J.D. Morrison, Asymmetric Synthesis Vol. 1-5, Academic Press, New York, 1983-1985; T.R. Kelly and A. Arvanitis, Tetrahedron Lett., 25 (1984) 39; T. Kaneko, D.L. Turner, M. Newcomb and D.E. Bergbreiter, Tetrahedron Lett., (1979) 103; A.I. Meyers, and J. Slade, J. Org. Chem., 45 (1980) 2785; D. Enders and H. Lotter, Angew. Chem. Int. Ed. Engl., 20 (1981) 795; B. Castro, Bull. Soc. Chim. Fr., (1967) 1533; R. Gamboni, P. Mohr, N. Waespe-Sarcevic, and C. Tamm, Tetrahedron Lett., 26 (1985) 203; M.P. Gorc and J.C. Vederas, J. Org. Chem., 51 (1986) 3700; S. Terashima and S. Jew, Tetrahedron Lett., (1977) 1005.
- 2 K. Brinkman and P. Helquist, Tetrahedron Lett., 26 (1985) 2845.
- 3 S.G. Davies and K.H. Sutton, unpublished results.
- 4 S.G. Davies, I.M. Dordor-Hedgecock, K.H. Sutton, J.C. Walker, R.H. Jones and K. Prout, Tetrahedron, 42 (1986) 5123 and references therein.
- 5 J.W. Rathke and H.M. Feder in W.R. Moser (Ed.), Catalysis of Organic Reactions, Marcel Dekker, New York, 1981, p. 219; D.R. Fahey, J. Amer. Chem. Soc., 103 (1981) 136; B.D. Dombek, Adv. Catal., 32 (1983) 325.
- 6 D. Milstein, W.C. Fultz and J.C. Calabrese, J. Amer. Chem. Soc., 108 (1986) 1336; H. Berke, G. Huttner, G. Weiler and L. Zsolnai, J. Organomet. Chem., 219 (1981) 353; S.L. Van Voorkers and B.B. Wayland, Organometallics, 4 (1985) 1887.